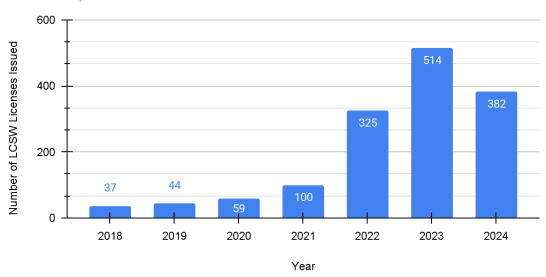


Source Data as of December, 31 2024 LCSW Charts

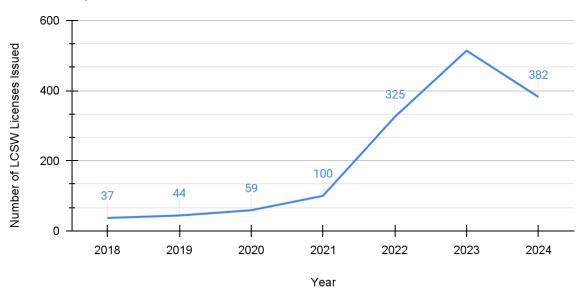
New LCSW Licenses Issued

as of January 21 2025



New LCSW Licenses Issued

as of January 21, 2025

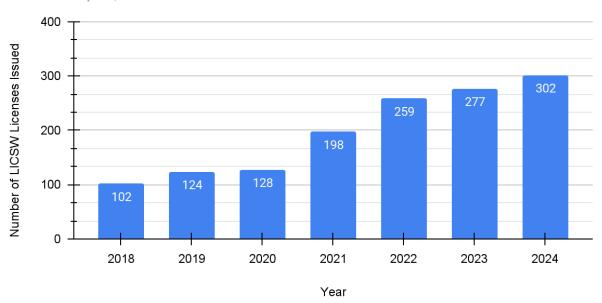




LICSW Charts

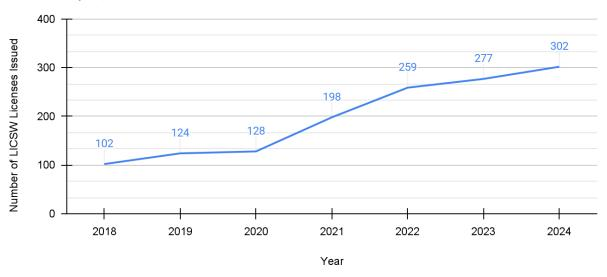
New LICSW Licenses Issued

as of January 21, 2025



New LICSW Licenses Issued

as of January 21, 2025

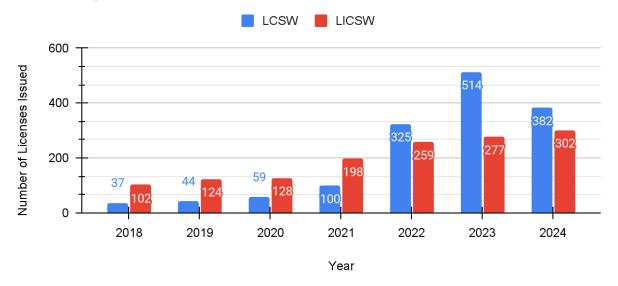




Comparative Charts

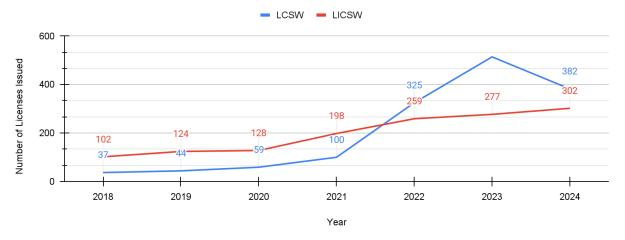
Number of New LCSW Licenses Issued vs Number of LICSW Licenses Issued

as of January 21, 2025



Number of New LCSW Licenses Issued vs Number of LICSW Licenses Issued

as of January 21, 2025

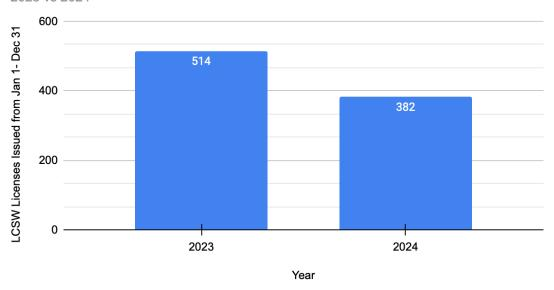




New LCSW Licenses Issued From Jan 1 to Dec 31 (2023 vs 2024)

Total LCSW Licenses Issued from Jan 1- Dec 31

2023 vs 2024



New LICSW Licenses Issued From Jan 1 to Dec 31 (2023 vs 2024)

Total LICSW Licenses Issued from Jan 1- Dec 31

2023 vs 2024

